

8-SERIES





The Last Windows You'll Ever Need to Buy

Paradigm Windows



At Paradigm Windows, our products are designed by builders, contractors and architects. The tradition of craftsmanship and exceptional performance that we deliver has been everything the competition strives to attain. Delivering unmatched performance, durability and beauty has been our highest standard for decades! Our high-quality vinyl windows are easy to clean and low maintenance. We combine state-of-theart insulated glass packages with a wide variety of style, color and trim options. We deliver as promised and we've got you covered. **Our industry leading warranty is unmatched and satisfies all project needs.**

What You Need to Know Before Buying Windows...

Making the Right Decision

When you are comparing different window brands be sure to review each product's testing information. Paradigm Windows products are tested by certified, independent laboratories that provide you with critical information that you need to make the best decision for your project.

We Meet or Exceed Standards of All Prominent Organizations That Set Performance Requirements for Windows.



AAMA Gold Label Certification

Paradigm products are AAMA Gold Label Certified. To achieve this status, products must be tested by an independent, certified test lab to verify air, water and structural performance. All extrusions and components used must also be certified by AAMA to ensure they meet quality standards and insulating glass must undergo durability testing for its own certification.

As an AAMA certified manufacturer, we are required to maintain documented quality procedures, which are reviewed as part of unannounced in-plant inspections by AAMA.

All this ensures products of consistent high quality that will perform to the stated criteria when properly installed.



NFRC Certified

The National Fenestration Rating Council (NFRC) provides certification of a window or door product's thermal performance.

Through a combination of laboratory testing and computer-based simulations, properties such as heat flow (U-factor), Solar Heat Gain, and visible light transmittance are accurately determined, and each product labeled with these values.

Random product testing by an independent lab verifies product conformance. The NFRC label on Paradigm products ensures you have accurate performance information when shopping for the best products for your home.



ENERGY STAR®

ENERGY STAR® is a program administered by the U.S. Environmental Protection Agency, which enables consumers to make informed choices about energy efficient windows and doors.

Using performance data obtained through NFRC certification, ENERGY STAR® establishes performance criteria that must be met for a product to qualify within designated climate zones.

Use of ENERGY STAR® products can reduce energy consumption, helping you save money while protecting the environment.

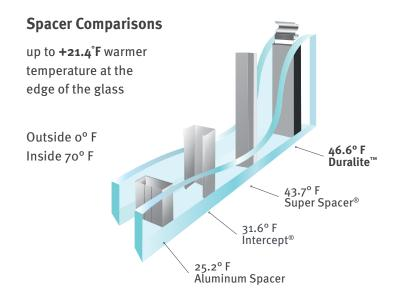
2 | Intro paradigmwindows.com 877.994.6369 Intro | 3

Best-In-Class Spacer System

Duralite® True Warm Edge Technology

A spacer keeps a window's glass panes the correct distance apart. In some windows, the spacer in the window frame can be conductive, allowing valuable energy to escape. The Duralite® Spacer System reduces conductivity by 45% by eliminating metal components, allowing our products to maintain optimal thermal performance.

Right Side Graphic - Shows that our spacer system achieves a temperature of +21.4 degrees warmer than other spacer systems. If the temperature outside is o degrees, and the interior temperature is 70 degrees, the "touch" temperature of the glass would be 46.6 degrees. This keeps the warm air in, maintaining a more consistent interior temperature.



Glass Types

What is Low-E glass, and what does it mean?

Low emissivity (Low-E) glass employs a high-performance coating designed to selectively reflect thermal and visible wavelengths. This allows the insulating glass (IG) to reflect heat back toward the warm side (interior in winter, exterior in summer), while providing a clear view and natural light. The placement of this Low-E surface within the IG can affect performance factors, such as solar heat gain, allowing for customization based on regional climates or sun exposure. Gas fill, such as Argon, is sealed within the IG which reduces convection to provide a better insulating value.

Low-E 270 with Argon

This glazing package incorporates a Low-E coating on the sealed side of the exterior pane, and argon gas fill. This allows the reflection of radiant heat with some limited solar heat gain. Good for year-round insulating value, without excessive solar heating in summer months.

Low-E 270/i89 with Argon

This package provides 2 Low-E surfaces, on the sealed side of the exterior pane and the room-side of the interior pane. This combination provides heat reflection from both panes, with some solar heat gain. A thermally improved option good for a wide range of climates.

Low-E 180/i89 with Argon

Similar to Low-E with Argon, but meets and exceeds ENERGY STAR 7.0. The additional surface level of Low-E coating provides the benefit of lower condensation resistance, radiant heat reflection and improved U-Value. A good choice for primarily cold weather climates.

ENERGY STAR Most Efficient products are available. Because this product requires Krypton, please contact a Paradigm

representative for current lead times and pricing.

Triple Pane Low-E with Argon

Triple pane Low-E offers 2 panes of Low-E, on the sealed side of the interior and exterior panes, with an added pane of clear glass in between. This provide 2 sealed, argon filled cavities for added insulation. Solar heat gain is moderate, so this is also suitable for high insulating value in a variety of climates.

Paradigm Window Solutions offers many glass package options to achieve performance standards specified by you! For more information on other glass packages, contact a Paradigm representative, or distribution partner.

Glass Types - Energy Savings

INSULATING GLASS SYSTEMS						
	Window Type	Glass Type	U-Factor	SHGC	VT	CR
³/4" LowE, Clear with Argon	Double Hung	Standard LowE w/Argon	0.29	0.28	0.53	61
	Slider	Standard LowE w/ Argon	0.28	0.28	0.52	60
	Casement	Standard LowE w/ Argon	0.27	0.25	0.47	64
	Picture	Standard LowE w/ Argon	0.26	0.33	0.62	62
³/₄" LowE 270/i89 with Argon	Double Hung	Double LowE w/Argon	0.25	0.27	0.51	51
	Slider	Double LowE w/ Argon	0.25	0.27	0.51	48
	Casement	Double LowE w/ Argon	0.23	0.25	0.46	51
	Picture	Double LowE w/ Argon	0.22	0.32	0.61	49
3/4" LowE 180/i89 with Argon (Meets and Exceeds ENERGY STAR 7.0)	Double Hung	Double LowE w/ Argon	0.25	0.48	0.58	46
	Slider	Double LowE w/ Argon	0.26	0.47	0.58	46
	Casement	Double LowE w/ Argon	0.24	0.43	0.52	47
	Picture	Double LowE w/ Argon	0.23	0.56	0.69	47

Note: All values shown are for non-reinforced products with single strength glass, no grids and no foam fill.

U-Factor - U-Factor is the rate of heat flow through the window product (BTU/hr-ft2-°F). A lower number is more energy efficient

SHGC - Solar Heat Gain Coefficient (SHGC) represents the amount of solar radiation admitted through the window. A lower number transmits less solar heat to the interior.

VT - Visible Transmittance (VT) is a measure of how much visible light passes through a window. Higher numbers will provide more natural daylighting, lower numbers provide more shading.

CR - Condensation Resistance (CR) measures a window's resistance to the formation of interior condensation. A higher number provides better condensation resistance.

Warranty Comparison

Warranties are very different between companies and window lines.

Please note that these averages are made after research and based on multiple sources.

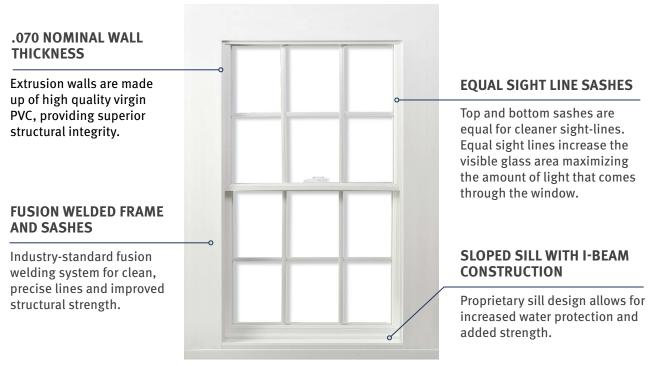
COMPONENT	AVERAGE	PARADIGM	
VINYL	10 - 15 Years	LIMITED LIFETIME, NON-PRORATED	
FRAME	10 Years	LIMITED LIFETIME, NON-PRORATED	
GLASS	10 - 20 Years	LIMITED LIFETIME, NON-PRORATED	
NON-GLASS PARTS/HARDWARE	5 - 10 Years	LIMITED LIFETIME, NON-PRORATED	
LABOR/PARTS	UNCOVERED; CLIENT PAYS OUT OF POCKET	FIRST 5 YEARS	

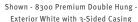
4 | High Performance Systems paradigmwindows.com 877.994.6369 High Performance Systems | 5

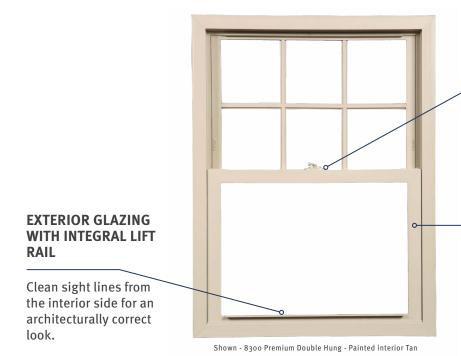
The 8-Series Double Hung

At Paradigm Window Solutions, we understand the importance of quality and value when it comes to one of your most valuable asset – your home. We've designed a series of premium vinyl windows to capture the look of traditional windows. Our contoured narrow-line exterior mainframe adds striking curb appeal to your home along with the beauty, craftsmanship and efficiency you deserve.

8-Series Double Hung Window Features







COLOR MATCHED HARDWARE

Locking hardware can be color matched to complement your interior color choice.

FULL INTERLOCK AT UPPER AND LOWER MID-RAIL

Creates one of the tightest seals from the outside in the industry, helping to keep air from escaping out of your home.

EXCEPTIONAL INSULATING GLASS

Standard glass includes 3/4" Insulated glass unit with Low-E/Argon for superior thermal efficiency. Many glass options available.

FULLY INTEGRATED COMPONENTS AND

design allows for easy repair and replacement.

Keeps air leakage rates as low as .o4cfm/sf - among

the lowest in the industry. T-slot weather stripping

TRIPLE WEATHER STRIPPING



DURALITE® WARM EDGE SPACER SYSTEM

Polycarbonate design contains no metal and is known as the most energy efficient spacer system on the market.



STAINLESS STEEL CONSTANT FORCE BALANCE

Is a mechanism hidden inside the balance track that ensures smooth and effortless fingertip operation to open and close your windows.



PROPRIETARY BALANCE CAVITY AND BALANCE COVER

Reduces air infiltration between the frame and integral components for a tight seal and a clean look.



TILT-WASH CAPABILITY

Tilt function for both sashes for easy cleaning



High density polyurethane insulated frames and extrusions provide additional energy savings.

AVAILABLE 8 - SERIES WINDOW TYPES

Double Hung, Single Hung, Casement, Awning, Hopper, Slider, Picture, Specialty Shapes and Bays and Bows.

Premium Double Hung Window | 7



6 | Premium Double Hung Window

paradigmwindows.com

877.994.6369

Slider

Homeowners seeking to maintain a greater level of comfort at home can rely on Paradigm's sliding windows which are designed to guard against harsh weather elements and look great.

For draft-free comfort, easy operation and solid performance our sliding windows get the job done!

Sliding Window Features

- Unique lift-out sash design makes cleaning easier.
- > Lift-out sashes have twin tandem brass rollers for easier operation.
- > Draft-free comfort is ensured by having the sash encapsulated into the frame.
- Extra weather-stripping provides extra comfort and maximized energy efficiency.
- Diverse options for peak ventilation includes the two-section slider or the three-section slider with center or end vents.



Three lite slider configuration $\frac{1}{4} - \frac{1}{2} - \frac{1}{4}$



Three lite slider configuration $\frac{1}{3} - \frac{1}{3} - \frac{1}{3}$

Casement & Awning

For a beautiful, open view from your home, Paradigm's casement and awning windows offer a unique blend of charm and elegance. Three continuous seals of weather-stripping around the window's perimeter provide a barrier to help eliminate drafts and delivers ultimate comfort. Custom design enhancements offer the style and versatility you desire.

Casement & Awning Features

- Optional ergonomic hardware allows casement windows to open to a 90-degree angle allowing the exterior pane of glass to be cleaned from inside the home.
- Low profile single lever multi-point locking system for secure and easy operation.

Casement Hardware

Contoured low profile handle provides an unobstructed view of your new windows. The operating handle folds in for a clean look.





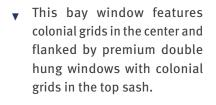
Bay & Bow

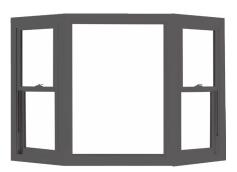
Paradigm's bay and bow windows bring more sunlight to a space, both inside the home and from exterior viewpoints. They're a great way to add more space on the inside and beautify your home on the outside. Bay and bow windows let you feel the breeze outside whenever you want with operable end units. Optional colors, inside and out, plus many glass selections to enhance the beauty of these window styles.



Bay & Bow Features

- > High quality seat boards, headboards, and side jambs are manufactured from 1 ½ " thick insulated high quality birch veneer plywood versus competitor's ¾ " thick plywood.
- Interior head and seat boards of bay or bow windows can be stained or painted to match your decor.
- > Anti-water system to help protect against unwanted water and moisture.
- > Bay angle: Available in 30° or 45°
- > Bow angle: 10°





- This bay window features an anthracite exterior with premium double hung windows on each side.
- ▼ This 5-lite bow window features black exterior color with matched black colonial grids, and four operating casement windows.



Furniture Finish


The insulated head and seat board features a high quality birch veneer finish with matching edge banding.



Cable Support System

A factory installed cable system ensures the strength you need for proper support and installation.





10 | Bay & Bow Windows Brandigmwindows.com 877.994.6369 Bay & Bow Windows | 11

Sliding Doors

A Beautiful View

Paradigm Sliding Patio Doors are the perfect complement to your home's unique character and the design style you're creating. It's more than an entrance or exit, it's a beautiful view of the outside world.

Dependable security, beauty, high durability and easy operation are just a part of the inside story on how Paradigm has created a good idea into a great sliding door.

Fully interlocking panels glide on dual tandem rollers for smooth operation. Energy saving climate control glazing insulates against heat and cold year-round, so when you tear yourself away from the great outdoors, you'll find it's great indoors, too.



Sliding Door Features

- > Fully welded panels and frames for superior strength.
- > 1" thick high performance tempered insulated glass.
- > Dual tandem heavy duty sliding panel rollers.
- Easy slide locking screens with adjustable rollers.
- > Three-point locking system provides greater security.
- Vinyl thermal break in the sill minimizes heat transfer.
- Sliding doors ship assembled and factory adjusted.



Optional flush bolt on 4 panel doors holds the operating panel in place as an additional locking point for added security.



Every Paradigm door incorporates a concealed three-point locking system, which is recessed in the door panel. Three locks simultaneously engage with the door jamb when the door is closed and locked.

Paradigm Sliding Doors are available in 2, 3 and 4 panel options, in both stock and custom sizes.







Blinds Between The Glass For Sliding Doors

Built-in blinds with fingertip control of privacy and natural light offer all the benefits of typical blinds, without the dusting or swinging of cords. There are no surfaces for allergens to collect; and blinds are protected from excited pets, curious toddlers, and the occasional soccer ball. Limited availability in white only. Our between the glass blinds include a 10-year warranty.





Choose from four handle set finishes with optional keyed lock-set.











Satin Black Exterior

12 | Sliding Doors877.994.6369Sliding Doors | 13

Geometric

Picture Windows

The 8-Series picture window provides the perfect panorama for your favorite setting; your home. In fact, you can almost think of our picture window as a wide-screen movie formatted to full screen for your viewing pleasure!

Picture windows are available in 4 different configurations, and can be made to match your operable window choice.

- **Beveled Picture**
- Geo Picture
- **Casement Picture**
- Sidelite

Geometric Windows

Paradigm's geometric windows let you complete the distinction to your home's exterior view, while allowing you to capture more of the world around you. Our geometric shaped windows aren't just beauty in the eyes of the beholder; they're beautifully energy-efficient as well.

From the simple to the sublime, you can select both shape and size to create your own home's personality and points of interest, or simply to grace a special space with sunlight.

You're the designer and we're here to help you round out your creation.





Geometric Styles

> Full Circle

Circle top

> Eyebrow

- > Circle top with extended legs
- > Eyebrow with extended legs
- Octagon
- > Trapezoid
- > Pentagon

- > Quarter round
- > Triangle

Labor Saving Features

Designed with Time Savings in Mind



FACTORY APPLIED INSTALLATION OPTIONS

Casings

Architecturally correct casing styles include 3 1/2" Flat and 2 1/4" Brickmould. Available in 3-sided with sill nosing or 4-sided picture frame styles. Casings come with a built in nailfin and 1 inch J-channel pocket for seamless frame integration.

Factory Mulling

Factory applied and structurally rated; our various mulling options provide cost savings for any project. True and simulated stud pocket mull styles are also available vertically in 2" and 3

Built-in Features

To make installation easier all windows and patio doors include integrated nail fins and J-channel

Crown Moulding

Pre-cut and finished to be applied with exterior cased units. Continuous J-channel for ease of siding application. Sent as a separate piece and applied in the field.

Interior Receivers

Factory applied channel to receive drywall. Available in 1/2" 5/8" and 3/4".

Extension lambs

Factory applied wooden frame that fills the depth of the wall space from the inside face of the window frame or "jamb" to the face of the plaster or gypsum wall. Available in primed, clear, PVC & oak.

FOR REPLACEMENT PRODUCTS

Aesthetically pleasing lines provide a true-to-wood look. Replacement models include 4 jamb adjustment screws and rigid frame for easy installation.

Mulling

Directly joins products without adding to total frame size. Employs aluminum stiffener, full-length interior and exterior vinyl clips, and high-strength structural sealant.





STUD POCKET MULLING

Vertical mulls only. Both single-sided and double-sided stud pocket mulls are available in 2" and 3 1/2". Single sided stud pocket mull is joined at the exterior with a full length, multi-chambered vinyl extrusion, while the double sided stud pocket mull is joined at the interior and exterior with added reinforcement and foam insulation.





SINGLE SIDED STUD POCKET

DOUBLE SIDED STUD POCKET



Photo provided by Robie Exteriors - 2020

Designer Grid Options

Grid options enhance your window's beauty and style. Paradigm offers a variety of the distinct grid styles shown below.

Simulated Divided Lites (SDL)


Instead of grids between the glass, choose Simulated Divided Lites to maintain your home's classic character. Have all the advantages of premium-performing windows with thermally-efficient insulating glass, plus the timeless beauty of grids on both the interior and exterior panes of glass. SDL is available in all of Paradigm's color combinations.



Grids Between The Glass (GBG)


Grids are installed in between the panes of glass. This grid type offers a smooth interior, making the window easier to clean. GBG is available in many configurations, making this grid type a great solution for any style or design requirement. GBG can be painted to match or complement your window color choice.

Grids between the glass (GBG) and simulated divided lites (SDL) are available in both standard and wide widths.





Grid Configurations





Contour Grids



Single Prairie



Single Prairie SDL

16 | Mulling Options paradigmwindows.com 877.994.6369 Design Options | 17

Screens

FlexScreen™

Designed to provide ultimate flexibility, durability and visibility this screen aligns with our hassle-free design making our products easy to operate and clean.

Like our windows, FlexScreen[™] is designed to withstand extreme weather. This flexible frame is nearly indestructible, scratch resistant and hides within the screen pocket which eliminates the need to match paint.

FlexScreen[™] is available on double hung, single hung and horizontal slider window types, in full or half screen configuration. Locking screen is not available.

Screen Options



Flex Screen



Standard Fiberglass Screen

Locks and Hardware



Casement Hardware

White

Brushed

Nickel

Black

Tan



Sash Limiter and

Security Options





Vent Stop (In Jamb) Optional part for contractor

installation]

(In Sash)

FRAME OPTIONS

Jamb Extensions and Exterior Casings

Interior Jamb Extensions



Interior Receiver Only

Offset Brickmould

Offset Flat Casing

Flat Casing

Brickmould

All casings are available in both

offset and standard styles.

Exterior Casings



Clear Pine 6 9/16" Depth



Primed Finger-jointed 4 9/16" Depth



Primed Finger-jointed 6 9/16" Depth



3 Sided with Sill Nose



Brickmould - 4 Sided



Flat Casing - 4 Sided

BECAUSE CHOICES AREN'T ALWAYS BLACK AND WHITE

Colors

Brushed Nickel

You're the artist, with a range from white to black. Paradigm makes available 4 optional stock colors that you can choose for the interior or exterior of the window.





Printed images may vary from exact product colors and finishes. Please see your Paradigm dealer for exact color and finish samples.

18 | Screens, Jamb Extensions, Exterior Casings paradigmwindows.com 877.994.6369 Locks, Hardware, Colors | 19



56 Milliken St. | Portland, Maine 04103

877.994.6369 paradigmwindows.com

